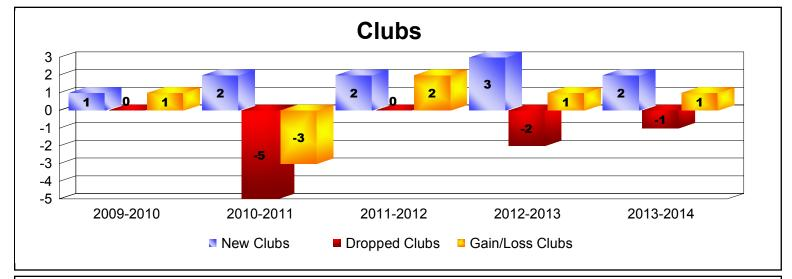
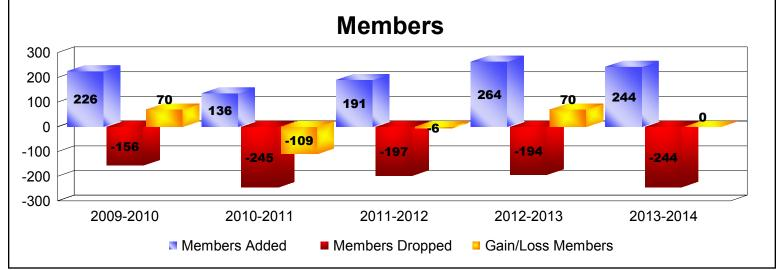
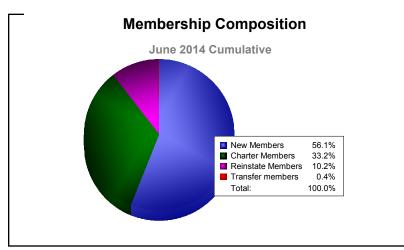
District G 2

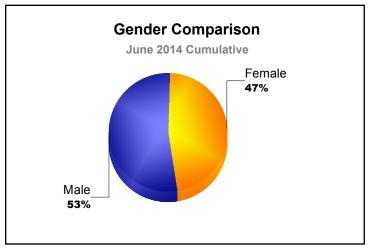
As of June 2014 Cumulative

Year	New Clubs	Dropped Clubs	Gain/ Loss Clubs	New Members	Charter Members	Reinstate Members	Transfer Members	Total Member Added	Total Members Dropped	Gain/ Loss Members
2009-2010	1	0	1	177	30	19	0	226	-156	70
2010-2011	2	-5	-3	85	47	4	0	136	-245	-109
2011-2012	2	0	2	93	85	13	0	191	-197	-6
2012-2013	3	-2	1	162	80	21	1	264	-194	70
2013-2014	2	-1	1	137	81	25	1	244	-244	0
Average	2	-2	0	131	65	16	0	212	-207	5









MBR0065 Page 1 of 1 9/2/2014 12:29:09PM